High Performance Communication System Based on Generic Programming

André Luís Gobbi Sanches gobbi@lisha.ufsc.br Fernando Roberto Secco secco@lisha.ufsc.br

Antônio Augusto Fröhlich guto@lisha.ufsc.br Software and Hardware Integration Laboratory - LISHA Universidade Federal de Santa Catarina - UFSC

Abstract

This paper presents a high performance communication system based on generic programming. The system adapts itself according to the protocol being used on communication, simplifying the development of libraries. In order to validate the concepts, a MPI implementation has been developed and it is compared to a traditional implementation - MPICH-GM. It is demonstrated that the same functionality and interface can be offered with similar performance, but with much less programming effort. That is an evidence that the large size of traditional MPI implementations is due to the limitations of conventional communication systems.

1. Introduction

Traditional communication systems are often organized just like the OSI protocol stack: each layer provide services to the upper layers. Each layer may handle the lower ones, but not the upper layers.

The upcoming of low latency networks and their employ in high performance computing the traditional communication systems have proven to be not suited. Their hard layer structure results in higher latency and processing overhead. As a result, high performance communication systems often access the communication hardware directly and offer the communication system through middleware libraries. This method is known as OS Bypass.

In the last years, many high performance low level communication libraries have been developed. All libraries offer similar functionality, but each has its own programming interface. In order to enable the development of portable parallel programs, standard interfaces such as MPI (The Message Passing Interface Standard) have emerged. MPI has become the *de facto* standard for low level communication. Almost every library support its interface, so that MPI programs are highly portable.

However, MPI *implementations* are often large and complex, and building a library that conforms to the standard requires quite some effort. As an example, the MPI implementation over the GM low level library for Myrinet networks has 120.000 lines of code, where 30.000 are not portable ¹. MPI is often provided as a middleware library organized in layers, where some are platform-independent and others are not. This architecture is similar to the traditional communication system, whose inefficiency was the reason behind OS Bypass.

Taking into account the number of lines of code that are needed to make a library conform to the standard, one could conclude that are big differences between the low level libraries. But by analyzing the non-portable code of the implementations, one can realize that it deals mostly with the message queues and the operations that manipulates them (registering, receiving and cancelling) and operating system functionalities (memory management and DMA).

However, MPI programs are not the only ones which need queue management, and therefore it should not be a responsibility of the implementation. This resource is required by most applications and should be provided by the low level libraries. But this resource is often provided by middleware, because the queues must be organized by the MPI protocol header, in order to ensure that no message will ever be mistaken.

Those libraries should be generic and support any higher layers' protocols, and so they do not handle the headers. The queue system is dependent on the headers, and so the low level libraries do not handle them.

However, this design decision enforces the higher level libraries, or even the applications, to inflate their code with functionality that are not their responsibility. Each library

¹ those numbers were obtained by analyzing the source code of MPICH-GM

must implement its own queues, that results in duplicate code among the libraries. In this paper, we show that it is possible to develop a communication system which handles the higher layers protocol headers but that is generic, based in recent software engineering techniques. We also show that this change can greatly reduce the size of a MPI implementation and other libraries, respecting the interface and behavior stated by the standard and achieving similar performance. Indeed, we do not provide a middleware library, but just the essence of MPI: "The Message Passing *Interface* Standard".

This paper is organized in this manner: Section 2 describes the message queue system emploied in most MPI implementations. In Section 3 the architecture of a traditional communication system is depicted. In Section 4 the Communication System Based on Generic Programming is presented. A MPI implementation using this communication system is presented in section 5. And Section 6 concludes.

2. The Message Queue System

The MPI standard states that the delivery of messages should be ordered according to the headers of the messages. As a result of this, most implementations use a queue system where arriving messages are stored until they are requested by the application. The queue system used by most implementations has been described by O'Carrol et al [5]. The set comprises two send queues and two receive queues.

The receive queues are *expected* and *unexpected*. The *ex*pected queue is used to store the messages that have already been requested by the user through the receive calls (immediate or blocking). The messages have the header that identifies them and the address of the buffer where the contents should be stored. The *unexpected* queue is used to store the messages that have already arrived from the network, but that have not been requested by the user yet. When a message arrives from the network, a matching header is searched for in the expected queue. If the search is positive, the content is copied to the buffer of the message and the related communication is *completed*. If it is negative, the contents are stored in a temporary buffer and the message is stored in the unexpected queue, as illustrated in Figure 2. When a receive call is posted, the unexpected queue is searched for a matching message. If it is found, the communication is completed. Otherwise, the requested message is stored in the *expected* queue, as illustrated by Figure 2.

The send queues are necessary in order to provide *rendezvous* communication. When an unexpected message arrives from the network, a temporary buffer is necessary to store the contents until the receive call is posted, resulting in an extra memory copy. This memory copy can be a performance hazard when the message is large. In those cases,

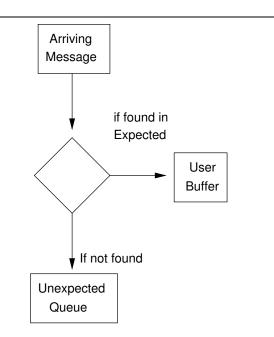
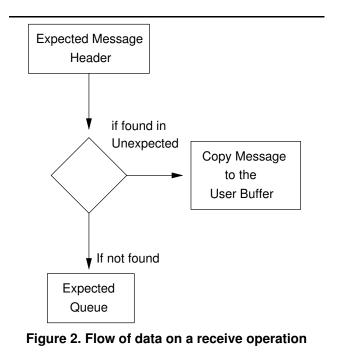
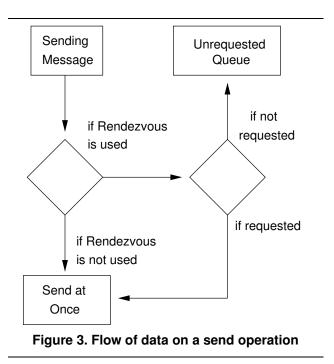


Figure 1. Flow of data when a messages arrives





only the header of the message is sent at once, and the contents are kept at the sender side until they are requested by the receiver. They will be requested only when a matching receive call is posted, and the user buffer is already known. Thus, the extra memory copy is avoided. If the request for a message arrives before the send call is posted, the contents are sent at once with the header. In order to provided this kind of communication, two send queues are necessary.

Those send queues are *requested* and *unrequested*, and they are analogous to the receive queues. *Requested* store the requests for messages whose send call has not been posted yet, and whose contents should be sent at once. *Unrequested* store the contents of messages whose header has already been sent, but that have not been requested. When a send operation is called and *rendezvous* should be used, the *requested* queue is searched for a matching request. If it is found, the contents are sent immediately. Otherwise, the contents are stored in the *unrequested* queue. When a request arrives from the network, the *unrequested* queue is searched for a matching message. If the search is positive, the contents are sent. Otherwise, the request is kept in the *requested* queue. This procedure is illustrated in Figure 2.

As one can realize, the queue system is important in send or receive operations. Its handling should be done by the underlying communication systems, because *ordering* and *rendezvous* are functionalities that are provided by most message passing systems. However, since the queues are organized by the headers of the application protocol (MPI), they are often handled by the MPI implementation.

3. Traditional Communication Systems

In order to exemplify traditional communication systems, The GM message passing system and the MPI implementation based on it (MPICH-GM) are going to be described. Those libraries have been chosen because they are the combination most used on Myrinet networks, which have been used in our studies. Firstly, GM will be briefly presented. Secondly, the multi-layered architecture of MPICH will be described. At last, the layer of MPICH that deals with GM will be described also.

GM [4] is the low level message passing system for Myrinet network supplied by its manufacturer, Myricom. Its design goals include: low CPU overhead, portability, low latency and high bandwidth. GM provides reliable ordered delivery in the presence of network faults. It bypasses the operating system in order to reduce the latency of messages. GM provides data link (OSI layer 2) functionality through a set of send and receive functions.

An adaptation of MPICH over GM is also provided. MPICH [3] is a portable MPI implementation. It has ports for many low level communication systems. Its architecture is organized in three layers: the Channel Interface, the Abstract Device Interface (ADI) and the Device Independent Layer. The Channel Interface is a set of five simple data link functions, that are sufficient to port MPICH (but the performance is probably not optimal). The ADI provides a set of more than forty functions, that handle MPI point-to-point communication, except for data type handling. The Device Independent Layer handles collective communication, data type handling and any functionality that is not based on the communication system. The collective operations are based on the point to point functions so that they are portable, but one may override their implementations.

Most ports of MPICH start by providing a Channel Interface and using a template ADI based on it. The ADI is further customized in order to optimize the implementation. The ADI handles the message queue system and any functionality that is based on it, such as immediate communication. The port of MPICH over GM is just an ADI. The ADI handles the queue system, which is organized by the MPI header. When a receive function is called, it is registered on the expected message queue. When a message arrives from the network, it's header is compared to the header of each message in the expected queue. When a match is found, the related operation is completed.

Since the queue system must know the header of the application protocol (MPI) it must be handled in the MPI implementation. However, that implies that much functionality that is shared by most communication system (such as immediate communication) must be provided by the implementation, even when they are also provided by the lower level libraries. If the queue system could be handled by the lower level libraries, then most of the functionality of an ADI could be handled by them also and a MPI implementation would just be a thin layer between two different programming interfaces.

4. A Communication System Based on Generic Programming

As presented in the previous sections, most of the functionality of an ADI is dependent on the message queue system. That functionality must be provided by the MPI implementations because the lower level libraries does not handle MPI headers in order to remain generic and support other protocols as well. In this section, a new communication system which can manage the queue system is presented.

The proposed communication system is based on a communication proposed by Fröhlich for the EPOS operating system [2]. In this system, there are 3 main components: Envelope, Communicator and Network. Envelope is an abstraction for the messages, Communicator handles transport layer functionality and Network is an abstraction for the underlying network (Myrinet in our experiments). The system is family-based [6] and each member of a family has a different level of functionality. For instance, there are a Typed Envelope for heterogeneous networks and an Untyped Envelope for homogeneous networks. The appropriate Envelope represent the class, so that data conversion is only provided if needed, but that does not affect any other component of the system. Each member of the Communicator family represents a different level of transport functionality: ordered *delivery*, *reliable delivery*, etc.

The EPOS communication system is highly configurable, however as originally proposed by Fröhlich, it does not handle the upper layer's protocol headers, and thus cannot handle the queue system. However, we were able to find that the *Communicator* component can handle the queues if the system has another abstraction: the *Header* component.

4.1. The Header Component

The communication system requires that a class represents the header of the application protocol, and that it realizes the *interface* (abstract class) *Header*. This interface requires that the operators ==, < and = be provided. The operator == verifies if two headers are equal or different, and is used in order to define if the messages that arrived from the network are expected or not. The operator < defines the ordering of the message queues, in order to get best performance. The operator = is used for efficient copying of headers.

There is another restriction on *Header* classes: they must be contiguous. Contiguous objects can be duplicated with simple memory copies, and therefore are more efficient. This restriction implies that no header class may contain pointers or references. Headers are often contiguous thus this obligation is seldom restricts the protocols which can be used.

4.2. The Template Envelope

Since a header identifies a single message, a header property is necessary on the *Envelope* classes. The class of header must be generic, so any application protocol can be used. In order to achieve this, the class of header could be the abstract class *Header* and the actual class could be defined on instantiation, using polymorphism. However, that would imply in the use of virtual methods, which would result in bad performance. Thus, instead of virtual methods generic programming will be used through C++ *templates* [7]. The class of header is a *class parameter* of *Envelope*. As a consequence, the communication system is generic and can be used with any application protocol, but the code that is generated is identical to the one we would get if the class was defined directly. Therefore, the performance of the system should not be affected.

In order to define an *Envelope* with an specific header, we only need to instantiate the *template*. For instance, if we need to define an envelope for MPI messages we could write:

typedef Envelope<mpi_header>
 mpi_envelope;

When the *template* is instantiated, the class of header is defined just like if it was defined directly.

Since the *Envelope* is an abstraction of the messages, the communication operations just have to instantiate an envelope, define its properties and pass it to a *Communicator* through the operators << (send) and >> (receive). Those operator return immediately, and the complete property of *Envelope*.

The upper layer must define if *rendezvous* communication should be used on each message, because each protocol has its own policy. But the *Communicator* should do the communication, since it handles the queue system. Thus, the *Envelope* classes also have a rendezvous property which defines if this kind of communication should be used. Its default value is false, so that libraries which do not use *rendezvous* may simply ignore this property.

4.3. The Template Communicator

The message queue system must be handled by the *Communicator* component. The queues are sets of template envelopes that are identified and ordered by their headers. The four queues described in section 2 are necessary: *expected*, *unexpected*, *requested* and *unrequested*. Those queues are instances of the *Envelope_queue* class, which has the header as a *class parameter*.

The queues are properties of the *Communicator*, and thus it should also has the header as its *class parameter*. This imply in a restriction: the system can handle only one protocol a time. If more than one protocol is necessary, the user must disable the queue management on the *Communicator* and handle them himself. This restriction is seldom a problem in high performance environment, where it is common that only a protocol (often MPI) is used at a time.

By being a template, the *Communicator* component can be adapted to the header of the application protocol and handle the queues, relieving the upper layers. Any functionality which was handled in the upper layers because of the queues may be handled by the communication system. For instance, the immediate communication may be provided by this system. The immediate receive operation just register the header of the message in the *expected* queue, and the immediate send just register the message in the *unrequested* queue if it cannot be sent. Cancelling a message is just removing it from all the queues of the system. By having the header as a parameter, the *Communicator* can provide those operations. A comparison between the functionalities provided by the presented communication system and the traditional ones is shown in figure 4.3.

Besides the complexity of its functions, the interface of the *Communicator* remains simple. It has only three methods: << sends an envelope, >> receives an envelope and check_messages verifies if any message has arrived on the network. When a receive (>>) is called, the system compares the header of the envelope with those on the queues, and when a matching header (==) is found, its content is stored in the buffer property of the *Envelope*. The check_messages method is called in order to complete immediate operations: it verifies if any message has arrived from the network device. If a message has arrived it search the *expected* queue for a matching message. If one is found, it is completed. Otherwise the arriving message is stored in the *unexpected* queue.

5. A Thin MPI Implementation

In the previous section a communication system based on generic programming was presented. In order to validate the system a MPI implementation has been developed over it. Since most of the functionality is handled by the communication system, MPI has been implemented as a thin layer. In fact, the implementation was so smaller and simpler than the traditional ones that the effort required to develop it en-

Traditional Communication Systems

MPI Implementation

API Translation

Ordering

Queue Handling

Rendezvous

Communication System

Low level communication

Communication System Based

on Generic Programming

MPI Implementation

API Translation

Communication System

- Ordering
- Queue Handling
- Rendezvous

Low level communication

Figure 4. Comparison between the functionalities of the communication system based on generic programming and the traditional ones tirely was smaller than just adapting another portable implementation, such as MPICH [3].

In this paper only the implementation of the MPI point to point operations is described. The collective operations are implemented over the point to point ones and thus they do not depend directly on the underlying communication system (MPICH handles the collective communication in the Device Independent Layer).

MPI offers four communication modes: *standard*, *buffered*, *synchronous* and *ready*. They differ only in the use of *rendezvous*. If the mode is *standard* or *buffered*, *rendezvous* is used only for long messages. If it is *ready*, it is never used and if it is *synchronous*, it is always used. This behavior is suggested by the MPI standard [1]. The property *rendezvous* of the envelope is set if this kind of communication should be used, and the *Communicator* will proceed accordingly.

For each communication mode, there are an immediate and a blocking functions. Since the *Communicator* operators return immediately, the immediate functions are already supported: they just have to register the related operation on the queues. The blocking functions do the same and call check_messages in a loop. They return when the operation is completed (the complete property of the envelope is true).

5.1. The MPI Header

The MPI standard states that four fields identify a message:

- context;
- source;
- destination;
- tag.

Those four fields compose the *header* of a MPI message, which is represented by the mpi_header class. This class realizes the *Header* interface, and thus can be used as a class parameter for the *Envelope* classes. The MPI standard also specifies that there are two *wild card* values for the properties: MPI_ANY_SOURCE for source and MPI_ANY_TAG for tag, which define that those properties should not been taken into account when headers are compared. The operator == is used to compare two headers, so it is aware of the wild cards. Through the class mpi_header, the MPI protocol can be used with the communication system based on generic programming.

Message Sending

In order to send a message, the implementation instantiates an *Envelope* and passes it to a *Communicator* through the << operator. The following code is the implementation of the MPI_Send function and is presented in order to illustrate the simplicity of the implementation.

```
int MPI_Send(void *buf, int count
MPI_Datatype datatype,
int dest, int tag,
MPI_Comm comm) {
  Envelope<mpi_header> message(
    mpi_header(comm, MPI_rank,
    dest, tag),
    buf, count, rank2node_id(dest));
  return ((*epos_comm) << message);
}</pre>
```

5.2. Message Receipt

The receive operation is similar to the send one. A *Envelope* is instantiated and initialized with a header that identifies the expected message and the buffer that should store the contents. The *Envelope* is passed to a *Communicator* through the >> operator. If the operation is immediate, the *Envelope* will be stored in the *expected* queue. It will be completed when the message arrive from the network and the check_messages method of the *Communicator* is called. The MPI_Wait and MPI_Test functions test the complete property of the *Envelope* to verify if the operation is complete. If the function is blocking, then MPI_Wait is called just after the operator >>. The implementation of the MPI_Recv function is listed in the following code:

```
typedef Envelope<mpi_header>
  *MPI_Request;
const MPI_Request MPI_REQUEST_NULL = 0;
int MPI_Recv(void *buf, int const count,
 MPI_Datatype const datatype,
 int const source, int const tag,
 MPI_Comm const comm,
 MPI_Status * const status) {
 message_t message(
   mpi_header(comm, source, MPI_rank,
      tag),
    buf, count, rank2node_id(source));
 MPI_Request request(&message);
  (*epos_comm) >> message;
 MPI_Wait(&request, status);
 return 0;
}
```

```
int MPI_Wait(MPI_Request *request,
 MPI_Status *status) {
    if (*request==MPI_REQUEST_NULL)
       return 0;
    while (!(*request)->complete)
       epos_comm->check_messages();
    set_status(status, *request, 0);
    free_request(*request);
    return 0;
}
```

5.3. Comparison

The advantages of the communication system based on generic programming can be seen by analyzing the source code of the MPI implementation. No queue handling is done, and the implementation just does its job: it translates one API to another. This MPI implementation is thin because it does not do the job of the communication system. The ADI of MPICH over GM has more than 30.000 lines of code. The implementation that has been presented has less than 2.000 lines, and offers exactly the same functionality and interface.

In figure 2 a performance comparison between MPICH over GM and the presented MPI implementation is shown. The figure shows the latency of messages from size 1 to 4096 bytes. The performance was similar on both implementations, proving that the flexible architecture of the communication system based on generic programming does not implies in performance overhead.

However, the code size generated for the presented implementation is quite smaller. Linking a simple MPI ping-pong program against our implementation generated a 20KB binary and linking the same code with MPICH-GM generated a 400KB binary with the same functionality.

6. Conclusion

Traditional communication systems are organized according to rigid architectures, where each layer may handle only the lower layers' protocols, but not the upper layers'. Since they cannot handle the upper layer's protocol they cannot manage the queues, and thus some of the complexity of communication is taken care by middleware libraries or even by the applications.

A high performance communication system based on generic programming is presented on this paper. The system is implemented using C++ *templates* which has the application protocol's header as a class parameter. With this fea-

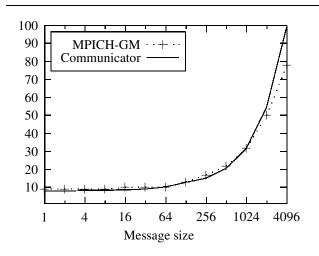


Figure 5. Latency comparison

ture, the message queues which are organized by the header, can be handled by the communication system. As a result, many communication functionalities that are dependent on the queues, such as *rendezvous* and immediate communication, can be offered by the communication system. Therefore, it plays exactly the role of this kind of system: relieves the upper layers and the applications from communication code.

This communication system has a limitation: since the *Communicator* adapts itself to the protocol of the upper layer, it requires that only one protocol be used at a time. This limitation is seldom a restriction on high performance environments, where often only one protocol (often MPI) is used at a time. This is specially the case when the EPOS operating system is being used, since it is designed for dedicated systems.

A MPI implementation over this communication system has also been developed. Thanks to the advanced resources and the simple interface of the system, the implementation require little effort and few lines of code. In fact, developing an entire implementation was easier and faster than just adapting an already existent portable implementation, thus demonstrating that the presented communication system has advantages over the conventional ones. The pointto-point communication functions have very few code: just enable the required resources and translate from the MPI interfaces to the systems' one. Therefore, MPI has been implemented just as its essence: "The Message Passing **Interface** Standard".

References

 M. P. I. Forum. MPI: A Message-Passing Interface Standard, 1995. version 1.1.

- [2] A. A. M. Fröhlich. Application-Oriented Operating Systems. PhD thesis, GMD-FIRST, June 2001.
- [3] W. Gropp, E. Lusk, N. Doss, and A. Skjellum. A highperformance, portable implementation of the MPI message passing interface standard. *Parallel Computing*, 22(6):789– 828, Sept. 1996.
- [4] I. Myricom. The gm message passing system, 1999.
- [5] F. O'Carroll, H. Tezuka, A. Hori, and Y. Ishikawa. The design and implementation of zero copy mpi using commodity hardware with a high performance network. In *Proceedings of the 12th international conference on Supercomputing*, pages 243–250. ACM Press, 1998.
- [6] D. L. Parnas. On the Design and Development of Program Families. *IEEE Transactions on Software Engineering*, SE-2(1):1–9, Mar. 1976.
- [7] B. Stroustrup. *The C++ Programming Language*. Addison-Wesley, 3 edition, June 1997.